PROJECT: TYPE DATE:

CATALOG NUMBER LOGIC:



*Designed for use with LED transformer.

CATALOG NUMBER LOGIC

Example: CO2 - LED - RS - e65 - NSP - A9 - SAP - 12 - 11 - 5 - AH

MATERIAL

(Blank) - Aluminum B - Brass S - Stainless Steel

SERIES

CO2 - In-grade with Surface Mounted Faceplate

OptiLock®

LED - with Integral Dimming Driver (25% min. load when dimmed)*

HOUSING

RS - Requires Remote Transformer (Shallow Housing)

LED T	ΥP	Έ
-------	----	---

e64 - 7W LED/2700K e79 - 7W LED/2700K 90CRI e65 - 7W LED/3000K e80 - 7W LED/3000K 90CRI e66 - 7W LED/4000K e81 - 7W LED/3500K 80CRI

e74 - 7W LED/Amber

OPTICS

NSP - Narrow Spot (13°) MFL - Medium Flood (23°) SP - Spot (16°) WFL - Wide Flood (31°)

ADJUST-E-LUME OUTPUT INTENSITY**

A9 (Standard), A8, A7, A6, A5, A4, A3, A2, A1

FINISH (See page 2 for full-color swatches)

Standard Finishes (BZP, BZW, BLP, BLW, WHP, WHW, SAP, VER)

Premium Finish (ABP, AMG, AQW, BCM, BGE, BPP, CAP, CMG, CRM, HUG, NBP, OCP, RMG, SDS, SMG, TXF, WCP, WIR)

Also available in RAL Finishes

Brass Finishes (MAC, POL, MIT)

Stainless Steel Finishes (MAC, POL)

LENS TYPE

12 - Soft Focus 13 - Rectilinear

ACCESSORY

11 - Honeycomb Baffle

WIRE LENGTH

5 - 5ft Low Voltage Cable

25 - 25ft Low Voltage Cable

OPTIONS

AH - Accessory Holder

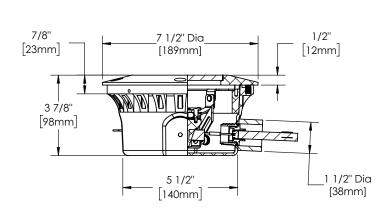
TC - Traction Control Lens

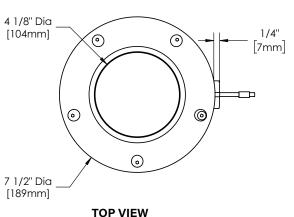
GM-R - Round Grout Mask

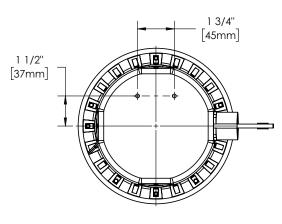
GM-S - Square Grout Mask

^{**}Please see Adjust-e-Lume photometry to determine desired intensity.

PROJECT: DATE: TYPE:







STANDARD FINISHES



Click Here to view larger, full-color swatches of all available finishes on our website.

PREMIUM FINISHES

Cascade Mtn. Granite (CMG)	Rocky Mtn. Granite (RMG)	Sierra Mtn Granite (SMG)	Aleutian Mtn Granite (AMG)	Textured Forest (TXF)
Black Chrome	Beige (BGE)	Weathered	Old Copper	Hunter Green
(BCM)	beige (bdc)	Copper (WCP)	(OCP)	(HUG)
			Section 1	
Antique Brass	Brown Patina	Sonoran Desert	Weathered Iron	Clear Anodized
Powder (ABP)	Powder (BPP)	Sandstone (SDS)	(WIR)	Powder (CAP)
Cream	Antique White	Natural Brass		
(CRM)	(AQW)	Powder (NBP)		

BOTTOM VIEW

MADE IN THE USA

559.438.5800 | INFO@BKLIGHTING.COM | BKLIGHTING.COM

CO2 LED (SH	HALLOW HOUSING REMOTE TRANSFORMER
-------------	-----------------------------------

IP68 RATED

DATE: PROJECT: TYPE:

Accessories (Configure separately)

SPECIFICATIONS

ELECTRICAL	WATTAGE	7W LED
	WIRING / CONNECTORS	Anti-wicking potter connecter with 12/2 PVC, wire. 150V 60°C rated and certified to UL 1838. Available in 5ft or 25ft lengths. 3/4" conduit connector for use with dry conduit system. Features OptiLock® and quick disconnects. Maximum (2) #10 & (1) #18. Minimum (1) #12 & (1) #18.
	REMOTE TRANSFORMER	For use with 12VAC remote magnetic transformers only. B-K Lighting cannot guarantee performance with third party manufacturers' transformers.
PHYSICAL	FIXTURE HOUSING	Corrosion-free composite, made from high strength, thermo-formed, sheet molded polyester compound. Glass reinforced, flame retardant and UV stabilized. Factory installed and pre-wired fully potted anti-wicking connector with 3/4" PVC Conduit Fitting. Two (2) wire low voltage cable with 5' or 25' options extend from fixture housing to facilitate external wire splice.
	AIMING	Dual axis OptiLock® stainless steel aiming bracket rotates 360° and provides vertical adjustment up to 35° from nadir. Positive lock action eliminates need for adjustment.
	LED	Integrated solid state system and modular design with electrical quick disconnects permit field upgrade and maintenance. High power, forward throw source complies with ANSI C78.377 binning requirements and exceeds ENERGY STAR® lumen maintenance requirements. LM-80 certified components. Integral, constant current driver. 12VAC/VDC input. 50/60Hz. Proprietary input control scheme achieves power factor correction and eliminates inrush current. Output, over-voltage, open-circuit, and short circuit protected. Inrush current limited to 250mA (non-dimmed). Conforms to Safety Std. C22.2 No. 250.13-12.
	DIMMING	Line voltage dimmable via magnetic low voltage dimmer with dedicated neutral conductor. For purposes of dimming: Remote magnetic transformer with LED loads should be loaded to 25% of the transformer VA (watts) rated value.
	OPTICS	Interchangeable, color-coded OPTIKIT modules permit field changes to optical distribution.
	ADJUST-E-LUME	Integral electronics allow for dynamic lumen response at the individual fixture. Indexed (100% to 25% nom.) lumen output. Maintains output at desired level or may be changed. Specify factory preset output intensity.
	INSTALLATION	For direct burial installation in soil or concrete. Consult Drainage Installation Guide for In-Grade Fixtures (DIG-IT) for compliance with proper soil preparation and drainage requirements prior to installation.
	LENS	High heat, Shock-resistant, 1/4" Tempered Soda Lime glass lens.
	FACEPLATE	Options include solid, 1/2" machined 6061T6 aluminum, brass, or stainless steel with five (5) black oxide, captive, stainless steel mounting screws.
	FINISH	StarGuard, our 15-stage chromate-free process cleans and conversion coats aluminum components prior to application of Class 'A' TGIC polyester powder coating and is RoHS compliant.
	WARRANTY	5-year limited warranty.
	CERTIFICATION & LISTING	UL Listed. Certified to CAN/CSA/ANSI Standards. IP68 Rated. Made in the USA with sustainable processes.
cULUS US LISTED S ∜		
RoHS∜		
MADE IN THE		



LAMP & DRIVER DATA (e64, e65, e66, e74)

DATE: PROJECT: TYPE:

DRIVER	Input Volts	InRush Current	Operating	Dimmable	Operation Ambient Temperature
DATA	12VAC/DC 50/60Hz	<250mA (non-dimmed)	700mA	Magnetic Low Voltage Dimmer	-22°F-194°F (-30°C - 90°C)

LM79 DATA		L70 DATA	OPTICAL DATA					
BK No.	CCT (Typ.)	CRI (Typ.)	Input Watts (Typ.)	Minimum Rated Life (hrs.) 70% of initial lumens (L ₇₀)	Angle	СВСР	Delivered Lumens	Multiplier
	2700K	80	7	50,000	13°	5993	456	0.87
-	2700K	80	7	50,000	16°	4546	445	0.87
e64 -	2700K	80	7	50,000	23°	1726	397	0.87
-	2700K	80	7	50,000	31°	1131	399	0.87
	3000K	80	7	50,000	13°	6131	466	0.89
-	3000K	80	7	50,000	16°	4650	455	0.89
e65 -	3000K	80	7	50,000	23	1766	406	0.89
_	3000K	80	7	50,000	31°	1157	409	0.89
	4000K	80	7	50,000	13°	6889	524	
-	4000K	80	7	50,000	16°	5225	511	
e66 -	4000K	80	7	50,000	23°	1984	456	
-	4000K	80	7	50,000	31°	1300	459	
	Amber	80	7	50,000	13°	3,927	299	0.57
	Amber	80	7	50,000	16°	2,978	291	0.57
e74 -	Amber	80	7	50,000	23°	1,131	260	0.57
_	Amber	80	7	50,000	31°	741	262	0.57

OPTICS

Optic	Angle
NSP - Narrow Spot	13°
SP - Spot	16°
MFL - Medium Flood	23°
WFL - Wide Flood	31°