PROJECT: TYPE DATE:

CATALOG NUMBER LOGIC:



CATALOG NUMBER LOGIC

Example: TF - 36 - C - DE - LED - x58 - SP - SAP - 12 - 11 - B - HP2-D12INC-MT

MATERIAL

Aluminum

SERIES

TF-Twin Staff Star Pathlight

OVERALL HEIGHT

24" (Standard), 30", 36", 42", 48", 54", 60", 66", or 72" height

STYLE

C - Straight Mount

FIXTURE

DE - Denali Series

SOURCE

LED - Chip on Board Technology

LED TYPE

x58 - 12W/2700K/80CRI	x62 - 20W/3000K/80CRI	x66 - 27W/4000K/80CRI		
x59 - 12W/3000K/80CRI	x63- 20W/4000K/80CRI	x67 - 27W/2700K/90CRI	\odot	
x60 - 12W/4000K/80CBI	x64 - 27W/2700K/80CBI	x68 - 27W/3000K/90CBI	Q	

x61 - 20W/2700K/80CRI x65 - 27W/3000K/80CRI x69 - 27W/3500K/80CRI

OPTICS

SP - Spot (15°) FL - Flood (35°) WFL - Wide Flood (60°)

FINISH (See page 2 for full-color swatches)

Standard Finishes (BZP, BZW, BLP, BLW, WHP, WHW, SAP, VER)

Premium Finish (ABP, AMG, AQW, BCM, BGE, BPP, CAP, CMG, CRM, HUG, NBP, OCP, RMG, SDS, SMG, TXF, WCP, WIR)

Also available in RAL Finishes

LENS TYPE*

9 - Clear (Standard)

10 - Spread 12 - Soft Focus 13 - Rectilinear

SHIELDING*

11 - Honeycomb Baffle

CAP STYLE

A - 45°

B - 90°

C - Flush

D - 45° Less Weephole (Interior use only)

E - 90° Less Weephole (Interior use only)

BASE MOUNTING**

HP2-D12INC-MT - In-grade (Flush) Driver Housing with (2) D12INC Dimming Drivers (120-277 VAC. Multi

HP2-D20INC-MT - In-grade (Flush) Driver Housing with (2) D20INC Dimming Drivers (120-277 VAC. Multi

HP2-D27INC-MT - In-grade (Flush) Driver Housing with (2) D27INC Dimming Drivers (120-277 VAC. Multi

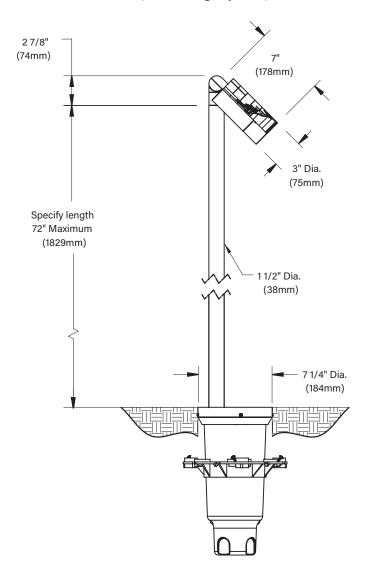


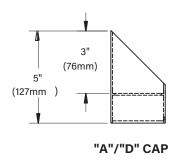
^{*}Accommodates up to 2 lens/shielding media.

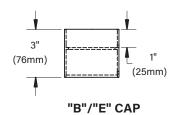
^{**}For use with incandescent dimmer. 120V only for dimming. Driver wattage must match fixture wattage.

DATE: PROJECT: TYPE:

HP2 (Mounting Option)









STANDARD FINISHES



<u>Click Here</u> to view larger, full-color swatches of all available finishes on our website.

PREMIUM FINISHES



B-K LIGHTING

MADE IN THE USA

559.438.5800 | INFO@BKLIGHTING.COM | BKLIGHTING.COM

DATE: PROJECT: TYPE:

Accessories (Configure separately)

SPECIFICATIONS

ELECTRICAL	WATTAGE	12W, 20W, or 27W LED				
	WIRING	Teflon® coated, 18AWG, 600V, 250° C rated and certified to UL 1659 standard.				
	DRIVER (2)	For use with [2] 700mA (D12, D20, D27), Class A, constant current driver. 120-277VAC (nominal) primary input voltage. 50/60Hz. >0.94 Power Factor, 6A in-rush current, 0.25A input current, <20%THD (nominal at 120VAC full load). Output over-voltage, over-current, and short circuit protection with auto recovery. EMC: FCC47CFR Part 15 Class B compliant. Dimming driver for use with standard incandescent dimmers. 10-100% range. Driver Wattage must match Flxture Wattage.				
	HP2	Corrosion-free composite housing provides a clean transition from wiring system to fixture. Two (2) bottomentry, 3/4" NPT female conduit leads with knockout plugs and four (4) side flats for 1/2" or 3/4" conduit adapters. Solid, 1/2" machined 6061T6 copper-free aluminum with five (5) black oxide, captive, stainless steel mounting screws. Self Evacuating Airtight Lamp Module (SEAL) for IP68 rated, vacuum-sealed enclosure. Patented Anti-Condensation Valve (ACV) eliminates condensation on interior components. High temperature silicone 'O' Ring at faceplate. HydroLock® technology provides fail-safe water barrier between junction box and interior components. Corrosion-free composite flange projects into installation substrate to reinforce housing stability. Integral, copper-free aluminum concrete pour collar (CPC) in black finish allows for direct burial in soil or concrete. Consult Drainage Installation Guide for In-Grade Fixtures (DIG-IT) for compliance with proper soil preparation and drainage requirements prior to installation.				
PHYSICAL	STYLE	C style features straight profile. Machined T adapter enables independent fixture adjustment from a single mounting position.				
	MATERIALS	Furnished in copper-free aluminum (6061-T6).				
	BODY	Unibody design is fully machined from solid billet and provides enclosed, water-proof wireway and integral heat sink for maximum component life. Integral knuckle for maximum mechanical strength. High temperature, silicone 'O' Ring provides water-tight seal. Anti-condensation and corrosion vent equalizes fixture pressure and eliminates potential for damage to internal components.				
	KNUCKLE	LOCK Knuckle is integral to the body and features an interior taper machined from solid billet and a second, reverse angle taper allowing full 180° vertical adjustment without the use of aim-limiting serrated teeth. High temperature, silicone 'O' Ring provides water-tight seal and compressive resistance to maintain fixture position. Design withstands 73 lbs. static load prior to movement for optical alignment with a ½" pipe thread for mounting. Optional 360SL provides biaxial source control with 360° horizontal rotation in addition to vertical adjustment.				
	CAP	Fully machined and accommodates one (1) lens or louver media.				
	STEM	Fully machined, 1" dia. with internal threads for maximum visual appeal. Available in configurable lengths to 72" maximum (with Anchor Base) and 48" maximum (with Power Pipe).				
TITLE 24, JA8	LENS	Shock-resistant, tempered glass lens is factory adhered to fixture cap and provides hermetically sealed optical compartment.				
TITLE 24, JA8 c Us LISTED ROHS #	LED	Integrated solid state system and modular design with electrical disconnects allows for easy field upgrade and maintenance. High power, forward throw source complies with ANSI C78.377 binning requirements and exceeds ENERGY STAR* lumen maintenance requirements. LM-80 certified components. Title 24, JA8 compliant. Integral, constant current driver. 12VAC/VDC input. 50/60Hz. Proprietary input control scheme achieves power factor correction and eliminates inrush current (limited to <250mA non-dimming). Output, overvoltage, open-circuit, and short circuit protected. Conforms to Safety Std. C22.2 No. 25013-12.				
MADE IN THE USA	COLOR MANAGEMENT	Corrected cold phosphor technology delivers near-perfect natural white light. Long term phosphor maintenance over product life. Exact color point conformity exceeds ANSI C78.377 standard. Provides uniform beam with no color variation over angle. Module exceeds 80 CRI (RA>80, R9>16).				
USA	OPTICS	Interchangeable, color-coded OPTIKIT modules permit field changes to optical distribution.				

B-K LIGHTING

MADE IN THE USA

559.438.5800 | INFO@BKLIGHTING.COM | BKLIGHTING.COM

DATE: PROJECT: TYPE:

SPECIFICATIONS

PHYSICAL

HARDWARE

Tamper-resistant, stainless steel hardware. LOCK aiming screw screw is black oxide treated for additional corrosion resistance.

FINISH

StarGuard, our 15-stage chromate-free process cleans and conversion coats aluminum components prior to application of Class 'A' TGIC polyester powder coating and is RoHS compliant. Powder coat or metal finish options available for brass material and metal finish option only for stainless steel material.

WARRANTY

RANTY 5-year limited warranty.

CERTIFICATION & LISTING ITL tested to IESNA LM-79. UL Listed. Certified to CAN/CSA/ANSI Standards. RoHS compliant. Suitable for indoor or outdoor use, in wet locations, and for installation within 4' of the ground. IP66 Rated. Made in the

USA with sustainable processes.









LAMP & DRIVER DAT (page 1 of 2)

DATE: PROJECT: TYPE:

DRIVER ELECTRICAL DATA

Туре	LED Type	AC Input Range	Frequency Hz	Power Factor At Full Load (Efficiency)	THD	InRush Current	Operating Current	Operation Ambient Temperature	Dimmer Type	Dimmer Range
INC	x58-x63	105-305Vac	50/60	> 0.94	≤5%	< 250mA	700mA	-30° C ~ 50°C	Incandescent	10-100%
INC	x64-x66	105-305Vac	50/60	> 0.94	≤5%	< 250mA	700mA	-30° C ~ 50°C	TRIAC/ELV, (120 Only)	10-100%
010	x64-x66	120-277Vac	50/60	> 0.90	<20%	6A	700mA	-30° C ~ 70°C	0-10 (120 or 277)	10-100%

LM79 DATA OPTICAL DATA

BK No.	ССТ (Тур.)	CRI (Typ.)	Input Watts (Typ.)	L70 Data	Angle	СВСР	Del. Lumens	Muliplier
x58	2700	80	12	50,000	15	3,865	721	0.85
x58	2700	80	12	50,000	35	1,493	661	0.85
x58	2700	80	12	50,000	60	627	623	0.85
x59	3000	80	12	50,000	15	4,048	756	0.89
x59	3000	80	12	50,000	35	1,564	692	0.89
x59	3000	80	12	50,000	60	657	653	0.89
x60	4000	80	12	50,000	15	4,561	851	1.00
x60	4000	80	12	50,000	35	1,762	780	1.00
x60	4000	80	12	50,000	60	740	736	1.00
x61	2700	80	20	50,000	15	7,103	1,307	0.91
x61	2700	80	20	50,000	35	2,623	1,125	0.91
x61	2700	80	20	50,000	60	1,049	1,064	0.91
x62	3000	80	20	50,000	15	7,478	1,376	0.96
x62	3000	80	20	50,000	35	2,761	1,184	0.96
x62	3000	80	20	50,000	60	1,104	1,120	0.96
x63	4000	80	20	50,000	15	7,800	1,435	1.00
x63	4000	80	20	50,000	35	2,880	1,235	1.00
x63	4000	80	20	50,000	60	1,152	1,168	1.00
x64	2700	80	27	50,000	15	15,656	1,767	0.92
x64	2700	80	27	50,000	35	4,649	1,586	0.92
x64	2700	80	27	50,000	60	1,515	1,383	0.92
x65	3000	80	27	50,000	15	16,132	1,820	0.95
x65	3000	80	27	50,000	35	4,791	1,634	0.95
x65	3000	80	27	50,000	60	1,561	1,426	0.95
x66	4000	80	27	50,000	15	17,042	1,923	1.00
x66	4000	80	27	50,000	35	5,061	1,726	1.00
x66	4000	80	27	50,000	60	1,649	1,506	1.00
x67	2700	90	27	50,000	15	14852	1676	0.95
x67	2700	90	27	50,000	35	4411	1504	0.95
x67	2700	90	27	50,000	60	1437	1312	0.95
x68	3000	90	27	50,000	15	15770	1779	0.98
x68	3000	90	27	50,000	35	4683	1597	0.98
x68	3000	90	27	50,000	60	1526	1394	0.98

LAMP & DRIVER DAT (page 2 of 2)

DATE: PROJECT:	TYPE:
----------------	-------

OPTICS

Optic	Angle
Spot	15°
Flood	35°
Wide Flood	60°