

Mounting Options

Note: Mounting options vary by fixture series. Please refer to How To Order section of product sheets for availability. Consult the factory for information on Davit Arm (DA) and End-mount Yoke (EY).

YOKE MOUNT OPTIONS



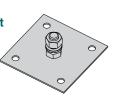
Note: Yoke Mount dimensions vary by fixture. Please refer to drawings on page 1 of product sheets.







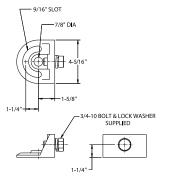


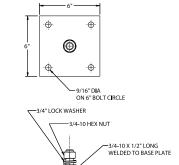


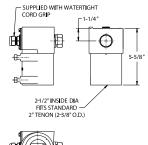
YSF - Yoke Mount (YM) with Slipfitter

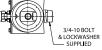








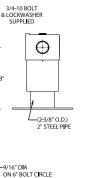






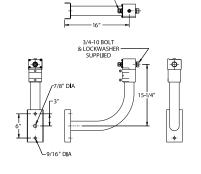
Φ.



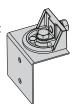


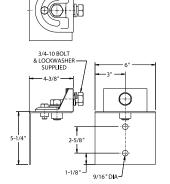


SUPPLIED WITH -WATERTIGHT CORD GRIP



YWB - Yoke Mount (YM) with Wall Bracket

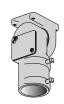




KNUCKLE SLIPFITTER OPTIONS >

KSF - Knuckle Slipfitter only

(UL listed wiring compartment; 360° maximum rotation not available for Series 3000, 3100, 7000, 7000B, 9000)



KMP - Knuckle Slipfitter (KSF) with Mounting Plate

