# PM3DRM REMOTE DRIVER HOUSING (TREE STRAP)

ORDER FIXTURES SEPARATELY.

DATE: PROJECT: TYPE:

CATALOG NUMBER LOGIC:



\*For use with 0-10 dimmer. Driver wattage must match fixture wattage.

### **CATALOG NUMBER LOGIC**

Example: PM3DRM - TSC-24 - D34 - BLP - MT - MB

### MATERIAL

Aluminum

### **SERIES**

PM3DRM - Universal Power Module 3 Dual Remote

#### **MOUNTING**

TSC-Length - Tree Strap with Safety Cable (Specify adjustable strap length) 18" Standard Min.

### **DRIVER TYPE\***

D34 - (2) 34W Dimming Drivers (Standard Dimming 1-100%)

D42 - (2) 42W Dimming Drivers (Standard Dimming 1-100%)

D57 - (2) 57W Dimming Drivers (Standard Dimming 10-100%)

D34ARC - (2) 34W Dimming Drivers (Architectural Dimming 0.1-100%)

D42ARC - (2) 42W Dimming Drivers (Architectural Dimming 0.1-100%)

### **FINISH**

Standard Finishes (BZP, BZW, BLP, BLW, WHP, WHW, SAP, VER)

Premium Finish (ABP, AMG, AQW, BCM, BGE, BPP, CAP, CMG, CRM, HUG, NBP, OCP, RMG, SDS, SMG, TXF, WCP, WIR)

(Also available in RAL Finishes. See submittal SUB-1439-00)

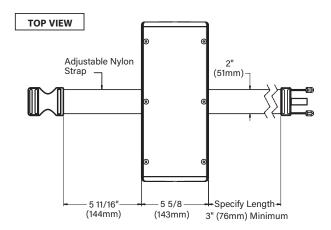
### **INPUT VOLTAGE**

MT - 120-277 VAC

### **OPTIONS**

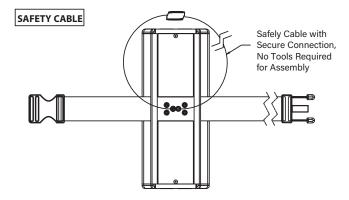
MB - Mounting Brackets

PROJECT: TYPE: DATE:



### **END VIEW**





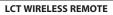
# **REMOTE WIRING**

#### **LED Driver**

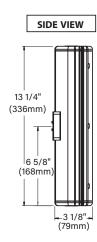
Remote driver installations require inter-connected wiring between the LED and driver (by others). Drivers have specific wiring requirements between these components. Driver manufacturers regularly recommend the following wiring details for such

Do not exceed 50 foot overall wiring distance using 12 gauge copper wire.

Failure to comply with specific wiring requirements will void product warranty.







### STANDARD FINISHES



Click Here to view larger, full-color swatches of all available finishes on our website.

### PREMIUM FINISHES

Cascade Mtn. Rocky Mtn. Granite (RMG) Granite (CMG) Black Chrome Beige (BGE) (BCM) Antique Brass **Brown Patina** Powder (ABP) Powder (BPP) **Antique White** Cream

(AQW)

Sierra Mtn Granite (SMG) Weathered Copper (WCP)

> Sonoran Desert Sandstone (SDS)

**Natural Brass** Powder (NBP) Aleutian Mtn Granite (AMG)

Old Copper (OCP)

Weathered Iron (WIR)

Textured Forest (TXF)

Hunter Green (HUG)

Clear Anodized Powder (CAP)

**MADE IN THE USA** 

(CRM)

559.438.5800 | INFO@BKLIGHTING.COM | BKLIGHTING.COM

Þ	N.	13	۱Г	١Ē	5 V	Λ	R	F١	١/	U.	TΕ	Γ	٦I	RΙ	۱/	F	R	Н		) I	IS	I١	Λħ	G	/Т	DE	E (	ЭТ	D/	ر ام
г	IΝ	IΙο	ᄔ	ノΓ	וו	/	n		VΙ	U			ノロ	ורו	v		$\Box$		$\cup$	ľ	$\sim$	ш	W	G.	$( \bot$	ΚE	E :	ЬΙ.	КŁ	۱Р

ORDER FIXTURES SEPARATELY.

DATE:	PROJECT:	TYPE:

Accessories (Configure separately)

# **SPECIFICATIONS**

Electrical	0-10V WIRED CONTROL	Requires two (2) two sets of 0-10V industry wired controls wired direct to the fixture. One provides CCT modulation between 2700K through 6000K in 1% increments. The second enables 5-100% dimming in 1% increments.
	DRIVER	Two (2) 1.75A, Class A (sound), Class II (isolation) driver. 120VAC (nominal) primary input voltage. 50/60Hz. >0.90 Power Factor, <20% THD (nominal at 120VAC full load). Output over-voltage, over-current, and short circuit protection.
PHYSICAL	TREE INSTALLATION	Tree Strap mounting system facilitates non-invasive installation. Adjustable nylon strap is mold and mildew resistant and will not hinder tree growth. Stainless steel safety cable maintains UPM mounting when nylon strap is disengaged.
	HOUSING	Copper free, aluminum extrusion with die cast end caps. Surface mounted with flow through back channel to prevent water and debris collection. Machined aluminum cover with countersunk holes for flush hardware installation. Tamper-resistant, captive, black oxide stainless steel mounting screws. Front access for ease of installation and inspection. Two (2) 3/4" NPT female conduit entries per end cap for through wiring.
	INSTALLATION TETHER	Stainless steel cable with integral loop allows cover to temporarily suspend from housing during installation to simplify wire connection and component attachment.
	PATENTED KNOCKOUTS	Four (4) 3/4" NPT, machined aluminum knockouts. High temperature, silicone 'O' Ring for water-tight seal. Patented design allows knockout to be reinserted without compromising seal integrity.
	FINISH	StarGuard, our 15-stage, chromate-free process cleans and conversion coats aluminum components prior to application of Class 'A' TGIC polyester powder coating and is RoHS compliant. Finish to match fixture. (specified separately).
	WARRANTY	5-year limited warranty.
	CERTIFICATION & LISTING	Certified to CAN/CSA/ANSI Standards. UL Listed. NEMA 4X / IP66 Rated Enclosure. RoHs compliant. Made in USA with sustainable processes.
cŲL)us RoHS∜		
RoHS∜		
MADEINTHE		
USA		



# PM3DRM REMOTE DRIVER HOUSING (SURFACE MOUNT)

ORDER FIXTURES SEPARATELY.

DATE: PROJECT: TYPE:

CATALOG NUMBER LOGIC:



\*For use with 0-10 dimmer. Driver wattage must match fixture wattage.

### **CATALOG NUMBER LOGIC**

Example: PM3DRM - SM - D34 - BLP - MT

### MATERIAL

Aluminum

### **SERIES**

PM3DRM - Universal Power Module 3 Dual Remote

### MOUNTING

SM - Surface Mount

### **DRIVER TYPE\***

D34 - (2) 34W Dimming Drivers (Standard Dimming 1-100%)

D42 - (2) 42W Dimming Drivers (Standard Dimming 1-100%)

D57 - (2) 57W Dimming Drivers (Standard Dimming 10-100%)

D34ARC - (2) 34W Dimming Drivers (Architectural Dimming 0.1-100%)

D42ARC - (2) 42W Dimming Drivers (Architectural Dimming 0.1-100%)

### **FINISH**

Standard Finishes (BZP, BZW, BLP, BLW, WHP, WHW, SAP, VER)

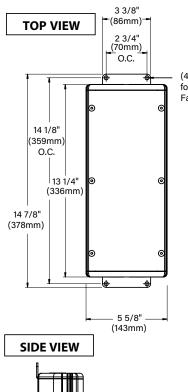
Premium Finish (ABP, AMG, AQW, BCM, BGE, BPP, CAP, CMG, CRM, HUG, NBP, OCP, RMG, SDS, SMG, TXF, WCP, WIR)

(Also available in RAL Finishes. See submittal SUB-1439-00)

### **INPUT VOLTAGE**

MT - 120-277 VAC

PROJECT: TYPE: DATE:



(4) Clearance Holes for 1/4" (6mm) Fasteners (Not Included)

# **!** REMOTE WIRING

## **LED Driver**

Remote driver installations require inter-connected wiring between the LED and driver (by others). Drivers have specific wiring requirements between these components. Driver manufacturers regularly recommend the following wiring details for such installations:

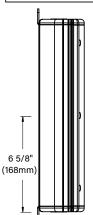
• Do not exceed 50 foot overall wiring distance using 12 gauge copper wire.

Failure to comply with specific wiring requirements will void product warranty.

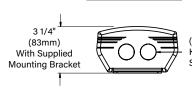
## **LCT WIRELESS REMOTE**

Please order separately.









(4) Patented 3/4" (19mm) Knockouts For use with Surface Conduit (Not Included)

### STANDARD FINISHES



Click Here to view larger, full-color swatches of all available finishes on our website.

### PREMIUM FINISHES

Cascade Mtn. Granite (CMG)	Rocky Mtn. Granite (RMG)
1200	
Black Chrome (BCM)	Beige (BGE)
Antique Brass Powder (ABP)	Brown Patina Powder (BPP)
Cream	Antique White

Rocky Mtn. Granite (RMG) Beige (BGE) Brown Patina Powder (BPP)

(AQW)

Weathered Copper (WCP)

Sierra Mtn

Granite (SMG)

Sonoran Desert Weathered Iron Sandstone (SDS) (WIR) **Natural Brass** 

Textured Forest Aleutian Mtn Granite (AMG) (TXF)

Old Copper Hunter Green (OCP) (HUG)

> Clear Anodized Powder (CAP)

**MADE IN THE USA** 

(CRM)

559.438.5800 | INFO@BKLIGHTING.COM | BKLIGHTING.COM

Powder (NBP)

Р	N	/	વ	Γ	)	R	1	١/	1	R	Į.	١.	4	$\overline{C}$	٦(	П	F	Ī	١F	2	۱۱	V	F	=	R	Н	1	$\gamma$	ī	1	9	ï	N	l(	3	1	S	П	R	E	Δ	$\mathcal{C}$	٦	- 1	۱/	۱۲	ы	١N	ď	Γ,
	ıν	46	J		J		ш	v			lL	W	4 6	L	/		Щ,		41	ш	ш	v					N		v	"	u	"	ш	ı١	_	ш	J	U	П	1	м	v	ıL		IV	ľ	ハし	יוע	V	

ORDER FIXTURES SEPARATELY.

DATE:	PROJECT:	TYPE:

Accessories (Configure separately)

# **SPECIFICATIONS**

01 2011 107 (11	0110	
Electrical	0-10V WIRED CONTROL	Requires two (2) two sets of 0-10V industry wired controls wired direct to the fixture. One provides CCT modulation between 2700K through 6000K in 1% increments. The second enables 5-100% dimming in 1% increments.
	DRIVER	Two (2) 1.75A, Class A (sound), Class II (isolation) driver. 120VAC (nominal) primary input voltage. 50/60Hz. >0.90 Power Factor, <20% THD (nominal at 120VAC full load). Output over-voltage, over-current, and short circuit protection.
PHYSICAL	SURFACE MOUNT	For use with side entry, surface conduits. Stainless steel mounting brackets provide for direct anchor to architectural surfaces in any orientation.
	HOUSING	Copper free, aluminum extrusion with die cast end caps. Surface mounted with flow through back channel to prevent water and debris collection. Machined aluminum cover with countersunk holes for flush hardware installation. Tamper-resistant, captive, black oxide stainless steel mounting screws. Front access for ease of installation and inspection. Two (2) 3/4" NPT female conduit entries per end cap for through wiring.
	INSTALLATION TETHER	Stainless steel cable with integral loop allows cover to temporarily suspend from housing during installation to simplify wire connection and component attachment.
	PATENTED KNOCKOUTS	Four (4) 3/4" NPT, machined aluminum knockouts. High temperature, silicone 'O' Ring for water-tight seal. Patented design allows knockout to be reinserted without compromising seal integrity.
	FINISH	StarGuard, our 15-stage, chromate-free process cleans and conversion coats aluminum components prior to application of Class 'A' TGIC polyester powder coating and is RoHS compliant. Finish to match fixture. (specified separately).
	WARRANTY	5-year limited warranty.
	CERTIFICATION & LISTING	Certified to CAN/CSA/ANSI Standards. UL Listed. NEMA 4X / IP66 Rated Enclosure. RoHs compliant. Made in USA with sustainable processes.
C UL US		
RoHS∜		
MADE IN THE		





DATE: PROJECT: TYPE:

CATALOG NUMBER LOGIC:



\*For use with 0-10 dimmer. Driver wattage must match fixture wattage.

### **CATALOG NUMBER LOGIC**

Example: PM3DRM - CR - D34 - BLP - MT - MB

### MATERIAL

Aluminum

### **SERIES**

PM3DRM - Universal Power Module 3 Dual Remote

#### **MOUNTING**

CR - Round Camlock Canopy (Recessed Junction Box)

### **DRIVER TYPE\***

D34 - (2) 34W Dimming Drivers (Standard Dimming 1-100%)

D42 - (2) 42W Dimming Drivers (Standard Dimming 1-100%)

D57 - (2) 57W Dimming Drivers (Standard Dimming 10-100%)

D34ARC - (2) 34W Dimming Drivers (Architectural Dimming 0.1-100%)

D42ARC - (2) 42W Dimming Drivers (Architectural Dimming 0.1-100%)

### **FINISH**

Standard Finishes (BZP, BZW, BLP, BLW, WHP, WHW, SAP, VER)

Premium Finish (ABP, AMG, AQW, BCM, BGE, BPP, CAP, CMG, CRM, HUG, NBP, OCP, RMG, SDS, SMG, TXF, WCP, WIR)

(Also available in RAL Finishes. See submittal SUB-1439-00)

### **INPUT VOLTAGE**

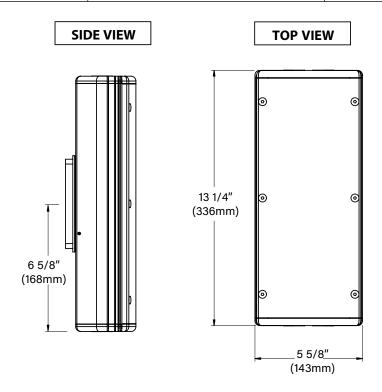
MT - 120-277 VAC

### **OPTIONS**

MB - Mounting Brackets



PROJECT: TYPE: DATE:



# **!** REMOTE WIRING

### **LED Driver**

Remote driver installations require inter-connected wiring between the LED and driver (by others). Drivers have specific wiring requirements between these components. Driver manufacturers regularly recommend the following wiring details for such installations:

• Do not exceed 50 foot overall wiring distance using 12 gauge copper wire.

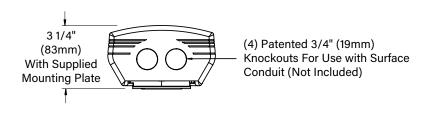
Failure to comply with specific wiring requirements will void product warranty.

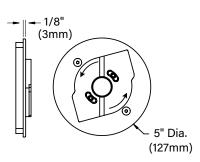
## **LCT WIRELESS REMOTE**

Please order separately



# ROUND CAMLOCK™ CANOPY





### STANDARD FINISHES



Click Here to view larger, full-color swatches of all available finishes on our website.

## PREMIUM FINISHES



**MADE IN THE USA** 

559.438.5800 | INFO@BKLIGHTING.COM | BKLIGHTING.COM

DATE: PROJECT: TYPE:

Accessories (Configure separately)

# **SPECIFICATIONS**

Electrical	0-10V WIRED CONTROL  DRIVER	Requires two (2) two sets of 0-10V industry wired controls wired direct to the fixture. One provides CCT modulation between 2700K through 6000K in 1% increments. The second enables 5-100% dimming in 1% increments.  Two (2) 1.75A, Class A (sound), Class II (isolation) driver. 120VAC (nominal) primary input voltage. 50/60Hz. >0.90 Power Factor, <20% THD (nominal at 120VAC full load). Output over-voltage, over-current, and short circuit protection.
PHYSICAL	ROUND CAMLOCK CANOPY (RECESSED JUNCTION BOX)	5" dia., machined aluminum construction. Includes stainless steel universal mounting ring for use with 4" octagonal junction box. Two (2) tamper-resistant, black oxide stainless steel mounting screws. 1/8" thick HT-805A silicone foam gasket for water-tight seal. Integral Camlock provides additional 30° adjustment for precision alignment of UPM regardless of junction box orientation. Integral wiper seal maintains water-tight integrity between UPM and junction box. Optional stainless steel mounting brackets may be specified to provide additional anchor to architectural surface.
	HOUSING	Copper free, aluminum extrusion with die cast end caps. Surface mounted with flow through back channel to prevent water and debris collection. Machined aluminum cover with countersunk holes for flush hardware installation. Tamper-resistant, captive, black oxide stainless steel mounting screws. Front access for ease of installation and inspection. Two (2) 3/4" NPT female conduit entries per end cap for through wiring.
	INSTALLATION TETHER	Stainless steel cable with integral loop allows cover to temporarily suspend from housing during installation to simplify wire connection and component attachment.
	PATENTED KNOCKOUTS	Four (4) 3/4" NPT, machined aluminum knockouts. High temperature, silicone 'O' Ring for water-tight seal. Patented design allows knockout to be reinserted without compromising seal integrity.
	FINISH	StarGuard, our 15-stage, chromate-free process cleans and conversion coats aluminum components prior to application of Class 'A' TGIC polyester powder coating and is RoHS compliant. Finish to match fixture. (specified separately).
	WARRANTY	5-year limited warranty.
	CERTIFICATION & LISTING	Certified to CAN/CSA/ANSI Standards. UL Listed. NEMA 4X / IP66 Rated Enclosure. RoHs compliant. Made in USA with sustainable processes.
c∰us LISTED RoHS∜		
KOH2 ≼		
USA		



**MADE IN THE USA**